### UNITED TRACTORS

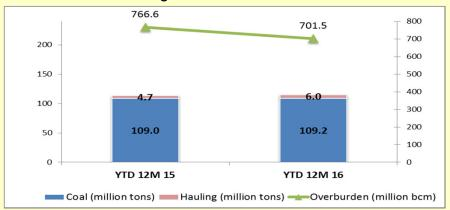
#### **Operational Updates as of December 2016**

#### Komatsu YTD Sales Volume (in unit)



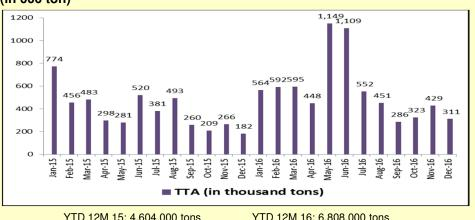
Komatsu monthly sales volume for December 2016 was 179 units. Market share for YTD 12M 16 was 32%.

#### **Coal Production & Hauling and Overburden Removal**



Note: Hauling refers to coal transported by PAMA from mine to stockpile/jetty, produced by other contractor.

#### **Coal Sales Volume** (in 000 ton)



YTD 12M 15: 4,604,000 tons

YTD 12M 16: 6,808,000 tons

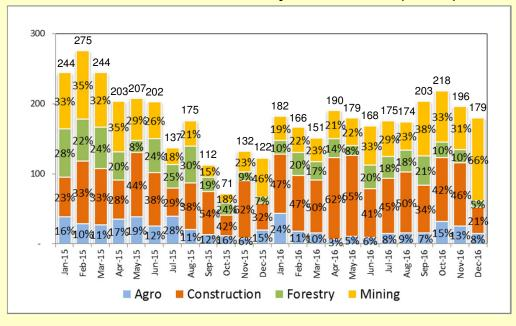
Mining Contracting Pamapersada Nusantara

## UNITED TRACTORS Historical Performance

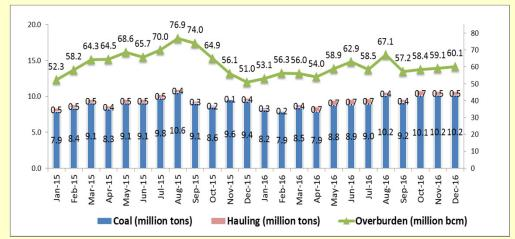


Construction Machinery

#### **Historical Komatsu Monthly Sales Volume (in unit)**



#### **Historical Coal Production & Hauling and Overburden Removal**



Note: Hauling refers to coal transported by PAMA from mine to stockpile/ jetty, produced by other contractor

# Mining Contracting Pamapersada Nusantara

